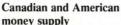
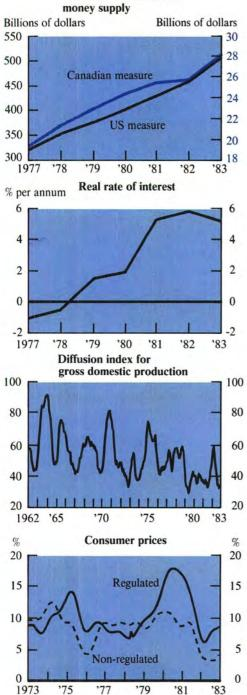
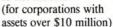
Chart 23.1

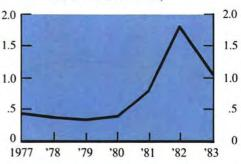
Selected economic indicators





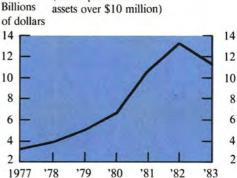
Ratio of interest payments to net income





Interest payments by corporations

(for corporations with assets over \$10 million)



Interest on the federal debt

% of total federal expenditure 25 25 20 20 15 15 10 10 5 5

1940 '45 '50 '55 '60 '65 '70 '75 '80'83

0